

Local Data Profile



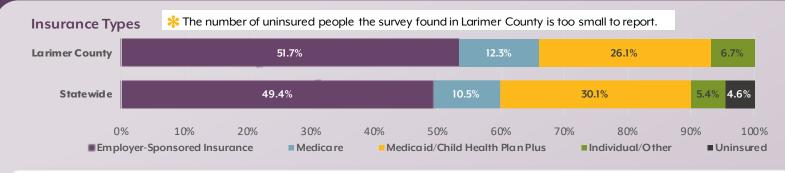
Region 2

Larimer County

More analysis online

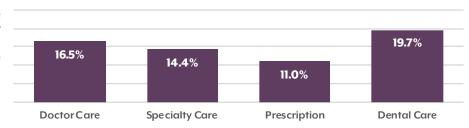






Affordability and Cost of Care

Did not get care because of cost in the past 12 months, by type of care



Surprise bills



Had an unexpected bill for medical services in the past year

31.2%

State: 26.4%

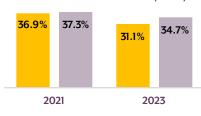
Ability

Have difficulty performing daily activities because of any physical/mental/emotional condition

15.6% 14 Std

Telemedicine





■ Larimer County ■ State

Broadband

Households that do not have broadband internet service



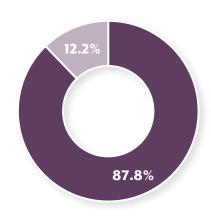
2.8%

State: 4.7%

Opinions on the Health Care System Agree that the current Colorado health care system meets their needs 80% 70% 71.8% 58.1% This question included a neutral option for the first time in 2023.



General Health: Self-reported



Long COVID: People age 16 and older with COVID symptoms lasting three months

Good/Very Good/Excellent Fair/Poor

or an estimated **13,091** people

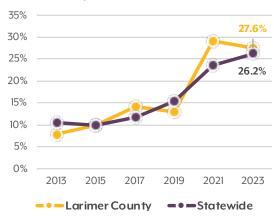


Had a Primary Care Visit

Larimer	83.9%
State	82.7%

Mental Health

Eight or more days of poor mental health in the past month



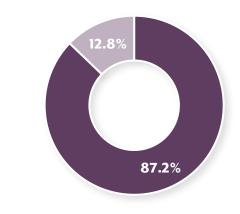
Needed mental health care but did not receive it

Reasons for not getting needed care

Couldn't get appointment	50.0%
Cost	51.9%

HOUSING

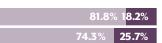
Oral Health: Self-reported



Good/Very Good/Excellent Fair/Poor

Saw a dentist or hygienist in the past year

Larimer County Statewide



■Yes ■No

Has dental insurance

81.4%

Social and Economic Influences on Health

Ate less than they thought they should because there wasn't enough money for food 10% 8.8% 5% 2019 2021 2023



Worried about having stable housing in the next two months

State: 7.1%

Had trouble paying rent or mortgage in the past year

State: 12.7%

Problems with **TRANSPORTATION** transportation in the community



34.2%

Roads in poor shape

14.2%

Gas too expensive

No public transit

16.6%