

2017 ANNUAL REPORT

A Reliable Guide

Navigating Difficult Terrain for Health



Informing Policy. Advancing Health.

Choosing to Grow in Uncertain Times



Dear friends of CHI,

Last year was full of questions.

When January arrived, it looked like the Affordable Care Act — the cornerstone law of the past decade of health reform — was in its final weeks of life. CHI's analysts worked diligently to track developments in Congress in real time and project what each new ACA repeal bill would mean for Colorado. But as the year went on, repeal attempts failed and eventually ground to a halt, along with most congressional health policy.

We couldn't have done our work on ACA repeal and many other important topics without the support of our core funders — The Colorado Trust, Caring for Colorado, the Rose Community Foundation, the Colorado Health Foundation and Kaiser Permanente.

Still, the health policy stalemate had us concerned. We provide evidence-based policy research. At times during the past year, it seemed that policy — much less evidence-based policy — was not a priority for political leaders. Does anyone care anymore about making good policy?

The answer is a resounding yes. The Colorado Health Institute had our busiest year ever in 2017 because we understand that health policy happens everywhere — not just in the halls of Congress. Health providers and government agencies sought out our experts for important projects using medical records for public health decisions, surveying the state's substance use prevention efforts, evaluating Medicaid benefits for substance use treatment, and connecting clinical care to social resources in the community, just to name a few.

At the same time, we are taking care to keep our public benefit mission as our top priority. We make our core research available for free to the people of Colorado. If we learned one thing from 2017's debate over ACA repeal, it's that Coloradans care deeply about their health care system and the policy that underlies it. You can count on CHI to be here to answer the most pressing questions Colorado faces.

To your health,

Michele Lueck President & CEO

Michele Luck



At the Colorado Health Institute, we believe that good policy can help all Coloradans live healthier lives, and that disciplined, nonpartisan analysis shapes good policy. That is what we provide every day.

Policy is made not just in the halls of federal and state government, but also in our towns, our neighborhoods and our families.



Top: Sara Schmitt presents results from the Colorado Health Access Survey to a packed house in Fort Collins. Above: Audience members read the survey report.

We are all policymakers. CHI is here to help.

CHI provides both paid consulting and evaluation work and free public benefit analysis. We work for:

- State government
- Health systems
- Safety net providers
- Public health agencies
- Policy advocates
- The people of Colorado, through our public benefit work.

Our Consulting Specialties

CHI offers its services to the health policy community at competitive rates.

We have expert consultants well-versed in the major topics of health policy.



Behavioral Health

Investigating mental health and substance use problems in Colorado.



Community Health

Helping to build the healthiest foundation for Colorado's communities.



Evaluation

Learnings to inform decision-making and promote program sustainability.



Facilitation

Smoothing the way toward reaching goals together.



Financial Analysis and Modeling

Making sense of health care costs and what drives them.



Health Workforce

Supporting efforts to create a healthy workforce.



Market Trends and Sense-Making

Adding context and understanding to data and decisions.



Policy Implementation

From the policy lines to the front lines, making it happen.



Project Management

Supporting innovative programs, ensuring successful outcomes.



Strategic Communications

Translating health policy to make it understandable and useful.



Analysis for Strategic Grantmaking

Targeting philanthropy so it is effective for all Coloradans.



Strategic Planning

Setting priorities, focusing energy, targeting resources.



Surveys

Gathering data and information to inform health policy.



43 Publications



120 Presentations



74 Blog posts



200+ Info requests answered



4,900 Twitter followers



1,000 Facebook likes



in 775 LinkedIn followers



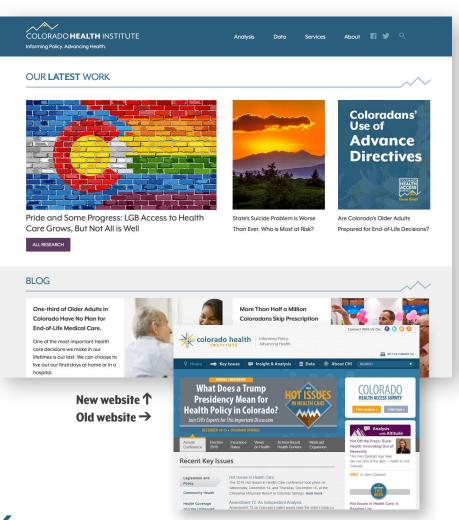
Writing for All

Disciplined analysis is just the first part of our work at CHI. We take the extra step of translating that analysis into engaging, easy-to-understand reports and insightful graphics. For us, clear

communication is a health equity issue. Health policy affects everyone, so everyone should be able to participate, even if they don't know the difference between an APTC and a CSR.

Our New Website

In 2017, we launched a new website to replace our four-year-old version—ancient by Internet standards. Our new platform gives users access to our reports with one click, rather than downloading a PDF. The screen resizes automatically for mobile phones. And it's easier to find and download CHI's wide body of work in reports, graphics and data compilations.



Our New Look

The same day we launched the website, we unveiled a new logo and visual identity. Brian Clark, associate director of visual communications, led the redesign. The new logo evokes Colorado's mountains and CHI's data-driven graphics.



Informing Policy. Advancing Health.

New logo ↑ Old logo →



62,964 Website Visitors

▶58% increase over 2016 58% Desktop

35% Mobile

7% **Tablet**

REACHING FAR BEYOND DENVER: Colorado Cities by Website Visitors



Colorado **Springs** 1,784

Fort Collins 1,396

Boulder 1,175

Lakewood 1,023

Centennia 930

539 Grand

Junction

528 Greeley

427 **Broomfield**

400 Pueblo

Durango

Loveland

Glenwood

Springs

Alamosa

Steamboat

Springs

Breckenridge

Montrose

Cortez

TOP REPORTS

by Website Pageviews

Affordable Care Act repeal graphic	23,591
Colorado Health Access Survey	5,488
Hot Issues in Health	4,580
Re: ACA collection of reports	2,069
Suicides Reach All Time High	2,055
County Health Profiles	1,886
Colorado County Drug Overdose Death Rate	1,877
Climate and Colorado's Health	1,866
Miles Away from Help: Medication-Assisted Treatment Availability	1,343
Future of CHP+	1,314
The Route to the RAEs	1,000



Rapid Analysis CHI's Strike Team




Members of CHI's Strike Team work on a live webinar about the Senate ACA repeal bill in July. More than 100 people attended.

The day after the 2016 election, we knew our research agenda would have to change quickly to cover the possible repeal of the Affordable Care Act. We gave our top analysts a mandate to track how the most important developments would affect Colorado—and get the news out quickly. The Strike Team became Colorado's go-to source for tracking the effects of ACA repeal bills.

Results

- 12 Reports and Graphics
- 40+ Presentations
- A Viral Hit: More than 20,000 people saw our graphic comparing repeal plans.







legislators



hours
of custom research
for legislators
and staff



24
diverse
groups
at our Health
Policy Day

A Trusted Voice Under the Gold Dome

CHI's Legislative Services



CHI is the health policy staff that Colorado legislators don't have. We don't lobby and we don't endorse candidates, so legislators trust us to explain bills in committee, help them think through the implications of legislation, present at town halls and find the analysis they need to inform their decisions.



The Gold Standard for Tracking Health Access in Colorado



Sara Schmitt shares the survey results with an audience in Fort Collins.

6.5: It's a little number that says a lot.

It's Colorado's uninsured rate, as measured by the 2017 Colorado Health Access Survey. The number was virtually unchanged from 2015, after a dramatic drop from 2013, before the Affordable Care Act took effect. The 6.5 number says Colorado held on to the gains it made in coverage, despite a rocky economic and political environment. It also says the low-hanging fruit has been picked, and further advances will be harder to make.

The CHAS continues to earn its reputation as the state's premiere data source for measuring health access. With all the changes in national health policy, the 2019 survey will be more important than ever.

What We Know Thanks to the CHAS

These statistics and hundreds more wouldn't be available without this important survey.





Top Reasons for Non-Emergency ED Visits

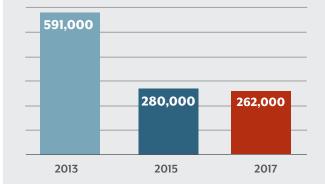
Needed Care Outside of Normal Hours More Convenient



72%



The Number of Uninsured Coloradans Who Say They Can't Afford Insurance Dropped



One Epic Road Trip

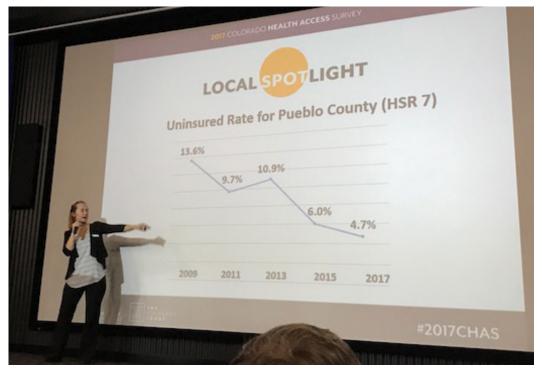
We do our work for all Coloradans, no matter where they live.

That's why we dispatched CHI staff members across the state to present CHAS results, including customized local data for each community we visited. Over two days, we covered 15 towns, from Cortez to Sterling and points between.



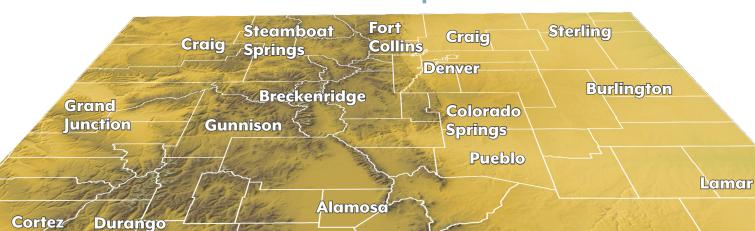






Clockwise from top: CHI analysts set out for the four corners of Colorado on September 18. Emily Johnson presents CHAS data in Pueblo. TRAIN PIC. Ashlie Brown gets to know the residents of Colorado Gators near Alamosa.

CHAS Presentations on September 19 and 20





Keynote Speaker Elizabeth Rosenthal, second from right, joins CHI's Ashlie Brown, Allie Morgan and Paige Blacklund-Jarquín for a selfie. Rosenthal, editor-in-chief of Kaiser Health News, talked about consumer strategies to fight high health care prices.



CHI President Michele Lueck talks to Aiden Mitchell, vice president of Global IoT Solutions at Arrow Electronics, before his presentation about disruptive technologies in health care.

Colorado's Essential Health Policy Conference

It's a month after the fall election and a month before the legislature convenes — a perfect time for more than 250 people from all corners of Colorado's health policy community to get together and keep tabs on the rapidly changing environment. CHI's annual conference, Hot Issues in Health, attracts legislative leaders and nationally known thinkers. It's a can't-miss event for anyone who cares about improving health policymaking in Colorado.

CHI's Board of Trustees

- Ruth N. Benton, MBA (Chair) New West Physicians
- Christine D. Woolsey (Vice) Chair) SCL Health
- James Beaudry, MBA Kaiser Permanente Colorado
- Bruce Cooper, MD, MSPH Health District of Northern Larimer County
- Arthur Davidson, MD, MSPH Denver Public Health
- Kay Ramachandran Marillac Clinic

- Leo Tokar, MBA, MA **Lockton Companies**
- Shale Wong, MD, MSPH University of Colorado School of Medicine

CHI's 2017 Staff



Paige rescued orphan ducks she found on her commute.

Allie organized a tour of the state Capitol for CHI analysts.

Karam Ahmad, Research Analyst

Paige Backlund Jarquin, Senior Program Manager, SIM

Kate Bennett, Office Manager

leff Bontrager, Director of Research on Coverage and Access

Ashlie Brown, Director of SIM Extension Service

Alex Caldwell, Associate Director of Program Development and **Analysis**

Brian Clark, Associate Director of Visual Communications

Amy Downs, Vice President

Tim Dunbar, Director of Finance and Administration

Chrissy Esposito, Data Visualization and Policy Analyst

Deborah Goeken, Vice President of Communications

Joe Hanel, Associate Director of Strategic Communications

Erin Holmes, Executive Assistant to the President and CEO

Jalyn Ingalls, Research Analyst

Emily Johnson, Associate Director of Economic Analysis

Tamara Keeney, Policy Analyst

Michele Lueck, President and CEO

Laura Manes, Office Manager

Teresa Manocchio, Policy Analyst

Emily Morian-Lozano, Policy Analyst

Allie Morgan, Associate Director for Legislative Services

Adrian Nava, Research Analyst

lan Pelto, Research Analyst

Rebecca Rapport, Program Manager, SIM

Sara Schmitt, Director of Community Health Policy

Rebecca Silvernale, Senior Data Analyst

Edmond Toy, Director

Natalie Triedman, Policy Analyst

laclyn Zubrzycki, Communications Specialist



Karam and Ian climbed to Boulder's Royal Arch.



leff celebrated 10 years at CHI in 2015.



Chrissy ran the Boston Marathon.

Statements of Activities: Years Ended December 31, 2017 and 2016		
Changes in unrestricted net assets:		
Revenue and Support:	2017	2016
Contract revenue	\$ 2,899,317	\$ 1,077,636
Grant revenue	\$ 377,000	\$ 318,000
Investment return	\$ 52,082	\$ 67,119
Conference income	\$ 119,568	\$ 35,054
Miscellaneous income	\$ 8,975	\$ 14,325
Net assets released from restrictions	\$ 3,841,396	\$ 2,964,665
Total revenue	\$ 7,298,338	\$ 4,476,799
Expenses:		
Program services:		
Health information	\$ 6,119,086	\$ 3,265,170
Total program services	\$ 6,119,086	\$ 3,265,170
Supporting services:		
Management and general	\$ 359,576	\$ 353,614
Fundraising	\$ 181,635	\$ 255,938
Total supporting services	\$ 541,211	\$ 609,552
Total expenses	\$ 6,660,297	\$ 3,874,722
Increase (decrease) in unrestricted net assets	\$ 638,041	\$ 602,077
Changes in temporarily restricted net assets:		
Revenue and Support:		
Grants and contributions	\$ 464,823	\$ 4,642,051
Net assets released from restrictions	(\$ 3,841,396)	(\$ 2,964,665)
Increase (decrease) in temporarily restricted net assets	(\$ 3,376,573)	\$ 1,677,386
Change in net assets	(\$ 2,738,532)	\$ 2,279,463
Net assets at beginning of year	\$ 7,275,657	\$ 4,996,194
Net assets at end of year	\$ 4,537,125	\$ 7,275,657

Statements of Financial Position December 31, 2017 and 2016		
Assets:	2017	2016
Cash and cash equivalents	\$1,282,309	\$ 1,725,448
Accounts receivable	\$ 603,220	\$ 499,784
Prepaid expenses	\$ 27,743	\$ 58,412
Contributions receivable	\$1,180,680	\$ 4,260,012
Investments	\$ 1,755,725	\$ 1,703,821
Leasehold improvements	\$ 212,478	\$ 212,478
Property and equipment:		
Furniture and fixtures	\$ 303,210	\$ 268,759
Office equipment and computer software	\$ 651,678	\$ 599,326
Website	\$ 41,950	\$ 89,909
Total property and equipment	\$ 1,209,316	\$ 1,170,472
Less accumulated depreciation and amortization	\$ 859,027	\$ 784,791
Net property and equipment	\$ 350,289	\$ 385,681
Deposits	\$13,946	\$ 13,946
Total assets	\$ 5,213,912	\$ 8,647,104
Liabilities and Net Assets:		
Accounts payable	\$ 79,598	\$ 390,912
Accrued payroll liabilities	\$ 94,420	\$ 66,433
Deferred rent	\$ 143,962	\$ 202,269
Deferred revenue	\$ 358,807	\$ 711,833
Total liabilities	\$ 676,787	\$ 1,371,447
Net assets:		
Unrestricted	\$2,699,349	\$ 2,061,308
Temporarily restricted	\$1,837,776	\$ 5,214,349
Total net assets	\$ 4,537,125	\$ 7,275,657
Total liabilities and net assets	\$ 5,213,912	\$ 8,647,104





The Colorado Health Institute is a trusted source of independent and objective health information, data and analysis for the state's health care leaders. The Colorado Health Institute is funded by the Caring for Colorado Foundation, Rose Community Foundation, The Colorado Trust and the Colorado Health Foundation.

303 E. 17th Ave., Suite 930, Denver, CO 80203 · 303.831.4200

OUR FUNDERS









