

Local Data Profile



Region 13

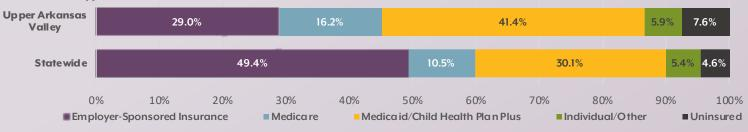
Lake, Chaffee, Fremont, Custer counties

More analysis online



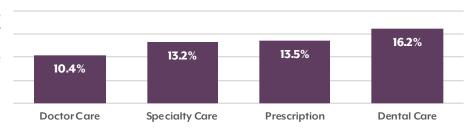


Insurance Types



Affordability and Cost of Care

Did not get care because of cost in the past 12 months, by type of care



Surprise bills



Had an unexpected bill for medical services in the past year

State: 26.4%

Ability

Have difficulty performing daily activities because of any physical/mental/emotional condition

Telemedicine

Used telemedicine in the past year



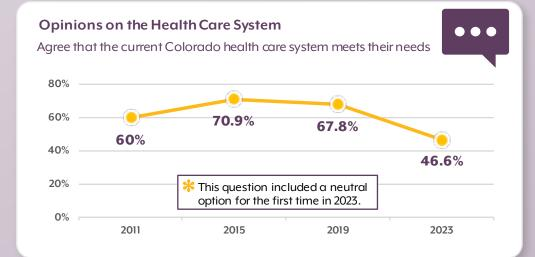
■UpperArkansas Valley ■ State

Broadband

Households that do not have broadband internet service

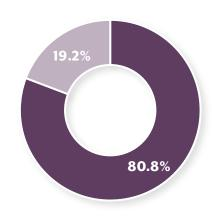


State: 4.7%









Good/Very Good/Excellent Fair/Poor

Long COVID: People age 16 and older with COVID symptoms lasting three months

or an estimated **5,008** people

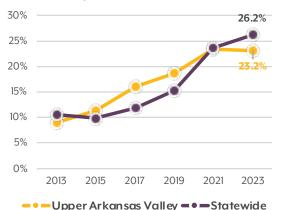


Had a Primary Care Visit

82.0% Upper Arkansas 82.7% State

Mental Health

Eight or more days of poor mental health in the past month



Needed mental health care but did not receive it

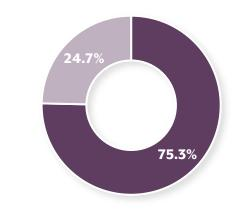
Reasons for not getting needed care

Couldn't get appointment Cost

HOUSING

39.6% 55.9%

Oral Health: Self-reported



Good/Very Good/Excellent Fair/Poor

Statewide

Saw a dentist or hygienist in the past year

Upper Arkansas Valley

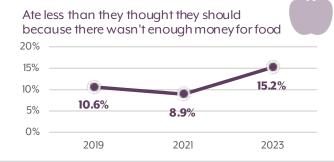
26.9% 74.3% 25.7%

■Yes ■No

Has dental insurance

81.4%

Social and Economic Influences on Health





Worried about having stable housing in the next two months

State: 7.1%

Had trouble paying rent or mortgage in the past year

State: 12.7%

Problems with **TRANSPORTATION** transportation in the community







No public transit

38.1%