

Local Data Profile




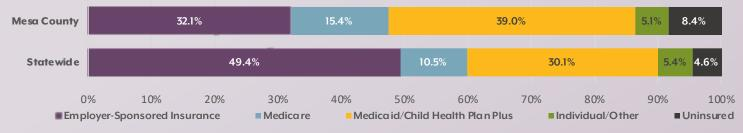
Region 19
Mesa County

More analysis online



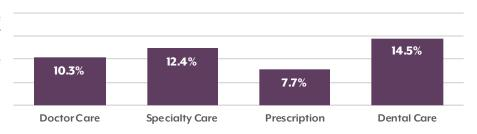






Affordability and Cost of Care

Did not get care because of cost in the past 12 months, by type of care



Surprise bills



Had an unexpected bill for medical services in the past year

22.1%

State: 26.4%

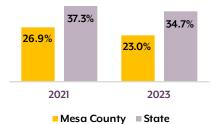
Ability

Have difficulty performing daily activities because of any physical/mental/emotional condition

16.9% 14

Telemedicine

Used telemedicine in the past year



•

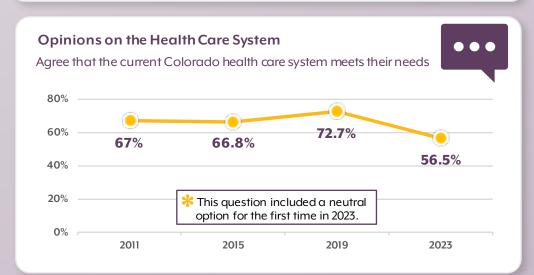
Broadband

Households that do not have broadband internet service



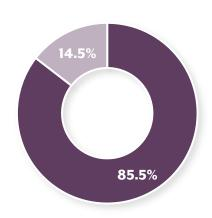
8.1%

State: **4.7**%









Long COVID: People age 16 and older with COVID symptoms lasting three months

Good/Very Good/Excellent Fair/Poor

or an estimated

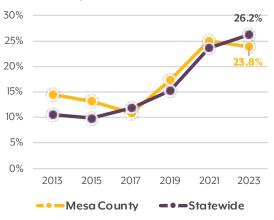


Had a Primary Care Visit

Mesa	80.1%
State	82.7%

Mental Health

Eight or more days of poor mental health in the past month



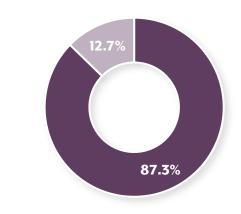
Needed mental health care but did not receive it

Reasons for not getting needed care

HOUSING

Couldn't get appointment	74.4%
Cost	46.8%

Oral Health: Self-reported



Good/Very Good/Excellent Fair/Poor

Saw a dentist or hygienist in the past year

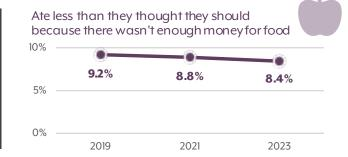
Mesa County 26.2% 73.8% 25.7% Statewide

■Yes ■No

Has dental insurance

81.4%

Social and Economic Influences on Health



Worried about having stable housing in the next two months

State: 7.1%

Had trouble paying rent or mortgage in the past year

State: 12.7%

Problems with **TRANSPORTATION** transportation in the community



Roads in poor shape

Gas too expensive

24.4%

No public transit

