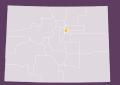


# Local Data Profile

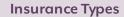


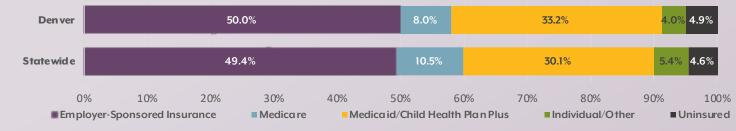
Region 20
Denver

More analysis online









#### Affordability and Cost of Care

Did not get care because of cost in the past 12 months, by type of care

18.9%

11.0%

Specialty Care

# Surprise bills



Had an unexpected bill for medical services in the past year

**30.1%** 

State: 26.4%

#### **Ability**

Have difficulty performing daily activities because of any physical/mental/emotional condition

**Doctor Care** 

18.1%

Prescription

14.8

**Dental Care** 

#### Telemedicine

Used telemedicine in the past year



#### **Broadband**

Households that do not have broadband internet service

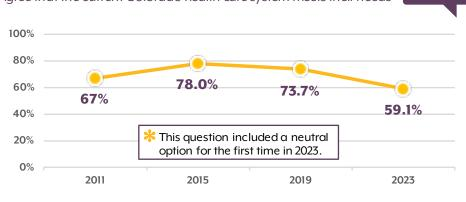


5.0%

State: **4.7**%

## Opinions on the Health Care System

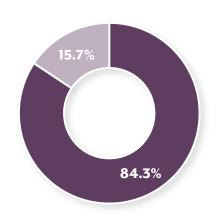
Agree that the current Colorado health care system meets their needs







#### General Health: Self-reported



Good/Very Good/Excellent Fair/Poor

Long COVID: People age 16 and older with COVID symptoms lasting three months

or an estimated

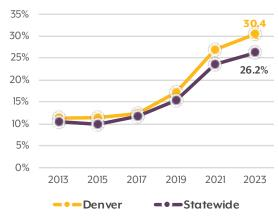


### **Had a Primary Care Visit**

Denver	83.5%
State	82.7%

#### **Mental Health**

Eight or more days of poor mental health in the past month

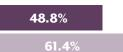


Needed mental health care but did not receive it

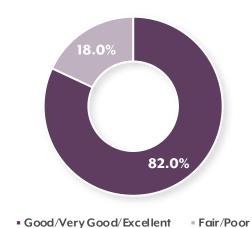
Reasons for not getting needed care

Couldn't get appointment	4
Cost	

**HOUSING** 



#### Oral Health: Self-reported



Saw a dentist or hygienist in the past year

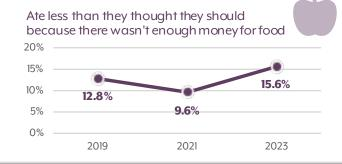
Denver	72.6%	27.4%
Statewide	74.3%	25.7%

■Yes ■No

Has dental insurance

81.4%

#### Social and Economic Influences on Health





Worried about having stable housing in the next two months

State: 7.1%

Had trouble paying rent or mortgage in the past year

State: 12.7%

# Problems with **TRANSPORTATION** transportation in the community



Roads in poor shape



