

### Local Data Profile



### **Region 8**

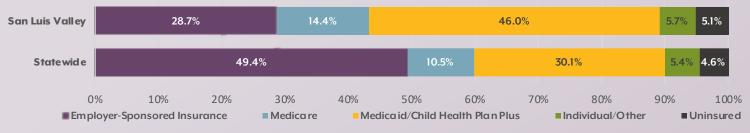
Mineral, Costilla, Conejos, Alamosa, Saguache, Rio Grande counties

More analysis online



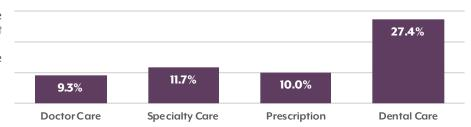


### **Insurance Types**



### Affordability and Cost of Care

Did not get care because of cost in the past 12 months, by type of care



## Surprise bills



Had an unexpected bill for medical services in the past year

26.8%

State: 26.4%

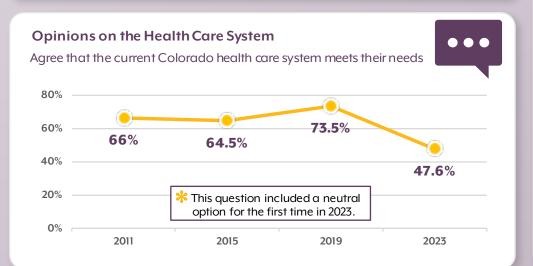
### **Ability**

Have difficulty performing daily activities because of any physical/mental/emotional condition

19.3% 14.8 State

### Telemedicine

Used telemedicine in the past year





■San Luis Valley ■State

### Broadband

Households that do not have broadband internet service

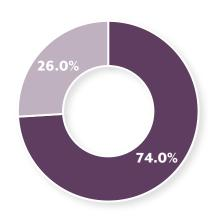


**7.7**%

State: 4.7%







Good/Very Good/Excellent Fair/Poor

Long COVID: People age 16 and older with COVID symptoms lasting three months

or an estimated

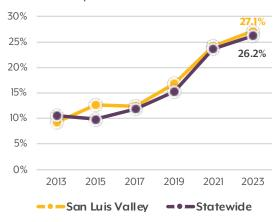


### **Had a Primary Care Visit**

San Luis Valley State 81.4% 82.7%

### **Mental Health**

Eight or more days of poor mental health in the past month



Needed mental health care but did not receive it

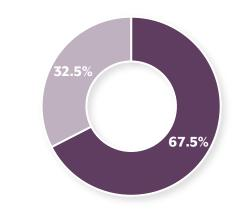
Reasons for not getting needed care

Couldn't get appointment Cost

**HOUSING** 

NA 26.5%

### Oral Health: Self-reported



Good/Very Good/Excellent Fair/Poor

Saw a dentist or hygienist in the past year

San Luis Valley Statewide

63.0% 37.0% 25.7%

■Yes ■No

Has dental insurance

81.4%

### Social and Economic Influences on Health

Ate less than they thought they should because there wasn't enough money for food 20% 15% 18.4% 10% 11.6% 0% 2019 2021 2023



Worried about having stable housing in the next two months

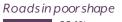
State: 7.1%

Had trouble paying rent or mortgage in the past year

State: 12.7%

# Problems with **TRANSPORTATION** transportation in the community







No public transit

61.3%